


SLIDING FOLDING SYSTEM for wooden doors up to 80 Kg

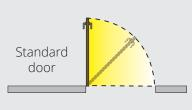


SAF°-Fold Sliding folding system

The solution when conventional sliding doors cannot be fitted

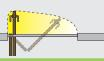
- A genuine response to the problem of operating doors faced by persons with reduced mobility
- Door swing space divided by 3 compared to a standard swing door;
 saves space when the door is open
 - 2 versions available for different types of use:
 - a version for "classic" use
 - a "heavy duty" version for intensive use (public places)

SAVE SPACE:



SAF°-Fold

Swing space divided by 3



DESIGNER AND MANUFACTURER OF SLIDING SYSTEMS SINCE 1920





SAF®-FOID for wooden doors up to 80 Kg

SETS FOR DOORS UP TO 80 KG - OPENING 1.50 M

Item	Description
SF0LD80-140-1	Set for doors up to 80 kg , including: - 1 13108 anodised aluminium track. L = 1.4 m drilled every 0.44 m - 1 hanger (mounted on ball bearings) - 1 12036Z Plate + 1 track/panel height adjustment gauge - 6 1540 concealed hinges - Fasteners and installation instructions

DOOR FRAME KIT

SFOLD-F	Wooden door frame kit (finger-jointed limewood), predrilled and pre-routedfor easy installation and a neat finish. Compatible with
	openings up to 1500 mm wide and up to 2116 mm high.

TRACKS	
	Anodised aluminium track, 36 x 27 mm cross-section, drilled every 0.44. Length = 1.95 m
13108/300	Ditto for 3 m long tracks

GEAR

	Set for doors up to 80 Kg , including:
	- 1 hanger (mounted on ball bearings)
	- 1 12036Z Plate + 1 track/panel height adjustment gauge
	- 6 1540 concealed hinges - Fasteners and installation instruction

Heavy duty version for intensive use of the door (public places)

	Set for doors up to 80 Kg, including:
SFOLD80-2	- 1 hanger 13232 (mounted on ball bearings)

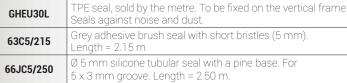
1 12046 reinforced Plate + 1 track/panel height adjustment gauge

- 6 reinforced 1575 concealed hinges - Fasteners and instructions

OPTIONS

11213

JI HONO	
1540	"invisible" flush-mounted hinge. The hinge is concealed inside the panel and is flush with the surface. Advantages: - 3D adjustment: depth (X): ± 2 mm / vertical (Z): ± 2.5 mm / horizontal (Y): ±1 mm - Reversible hinge - Width 23 mm
1575	Ditto for the heavy duty version (for intensive use in public laces): - 3D adjustment: depth (X): ± 1 mm / vertical (Z): ± 2 mm / horizontal (Y): ± 1 mm
1575G	Drilling template for 1540 and 1575 hinges. Supplied with 4 interchangeable plates to machine different depths.
11216	End stop.



66JC5/10 Ditto for length 10 m.

Adjustable end stop.

























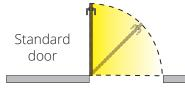




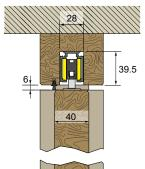




SAVE SPACE:











Installation





Installation