

Sliding Systems for Glass Doors

Sliding | Folding | Automatisms



PDE IN FR

613A

MANTION has designed and manufactured **sliding systems** since 1920





A word from the CEO

Mantion has come a long way since it was founded in 1920 and we now have a presence on all five continents. Our products have become the benchmark in sliding systems, thanks to their robustness and ease of use.

We attribute this development to the dynamic and professional nature of our teams, who continually search for new solutions,

and to the control we have over all of our industrial processes, whether integrated or within our production subsidiaries. It is also down to our market presence, the constant attention we pay to the needs of professionals, and our desire to provide a true technical and commercial service.

But our greatest strength undoubtedly lies in the values that guide us in our dayto-day operations - respect for and confidence in people, an appetite for adventure and challenges, and loyalty and trust in our relationships. Without them, nothing of what we do would be possible.

In such a competitive and ever-changing sector, we are firmly focused on the future. Our values, coupled with our capacity for change and innovation, help us to tackle this century's challenges ... so together we can go even further!

MANDEN COMPANY MANDEN MILLKOMMEN BIENVENUE WELCOME



Innovation

Aiming to be at the cutting edge of innovation and the forerunner in its market, the Mantion group invests around 4% of its turnover back into research. 20 dedicated people (10% of the group's workforce) work daily in three laboratories:

Denis SCHNOEBELEN

- Besançon: mechanics lab for heavy sliding applications
- Solution Warsaw: mechanics lab for sliding cupboard doors
- Genlis: electrotechnical and electronics lab for drives

University labs - at the forefront of innovation - and institutions such as the French Technical Centre for Mechanical Industries support Mantion in conducting highly-targeted research.

Mantion routinely files international patents to protect its innovations.

A wide range of products for construction finishing & fitting work:

- Lightweight sliding systems for interior doors (cupboards, wood and glass separating doors, pocket doors and more)
- Heavy sliding systems for industrial doors, gates, fire doors and shutters
- Drives for sliding doors, sliding shutters and swinging shutters
- Sliding doors with patterned glass
- Building foyer doors





MANTION, a global reach

RANCE



7 rue Gay Lussac F-25000 Besançon Tel. + 33 3 81 50 56 77 Fax. + 33 3 81 53 29 76 E-mail: mantion@mantion.com www.mantion.com



With a presence in more than 80 countries over 5 continents, where Mantion promotes the 'Made in France' label as a hallmark of quality, the group achieves 45% of its turnover outside of France.

Thanks to its dedicated sales teams and with offices and subsidiaries overseas, the Mantion group remains close to its customers and architects, so they can benefit fully from consultancy and technical advice.

GERMANY / AUSTRIA MANTION BAUBESCHLÄGE GMBH

Dieselstraße 18 D-42579 HEILIGENHAUS Tel. + 49 2056 58 26 90 Fax. + 49 2056 58 26 99 E-mail: info@mantion.de www.mantion.de

EAST EUROPE MANTION POLSKA

ul Boruty 2a PL-03 769 WARSZAWA Tel. + 48 22 818 77 22 Fax. + 48 22 818 99 78 E-mail: biuro@valcomp.com.pl www.valcomp.com.pl

MIDDLE EAST DUBAI BRANCH OFFICE

Jafza South, unit no. S101 23 O 032, Jebel Ali Free Zone, Dubai, UAE Tel. + 971 56 174 58 44 E-mail: export@mantion.com www.mantion.com

INDIA MUMBAI BRANCH OFFICE G-19, Ground floor,

T.V. Estate, 248/A, S.K. Ahire Marg. Worli, Mumbai. 400030. India. Mobile. + 91 9819 30 38 78 E-mail: a.gala@mantion.com www.mantion.com

SOUTH-EAST ASIA MANTION SOUTH EAST ASIA

Pte. Ltd. of 4 Battery Road, #25-01 Bank of China Building, Singapore 049908 Mobile. + 65 9147 8440 E-mail: export@mantion.com www.mantion.com

NORTH AMERICA MANTION NA

6-360 boul. Séminaire N Saint Jean sur Richelieu Tel. + 1 (450) 529 1315 E-mail: contact@mantion-na.com www.mantion.ca





A safety insurance regarding the performance of fittings for sliding doors:

Simple and efficient: By requiring the characteristics of a product according to the European standard, you will avoid inconvenience such as bad sliding, blocking or early wearing.

What does the European standard EN 1527 indicate?

It defines objective quality criteria for a complete set of fittings for sliding doors (tracks, brackets, rollers, stops and guides):

- Corrosion resistance (resistance to salt spray)
- Durability (number of cycles)
- Initial friction (initial max. force required to open and close the panels)

It determines the conditions in which the tests have to be made. This allows an easy and real comparison between different competing products:

- Door under 100 kg	Height: 2 meters	Width: 0.80 meters
- Door over 100 kg		Width: 2 meters

It indicates the performance of fittings according to the tests results:





CORROSION RESISTANCE [C]

grade 1	grade 2	grade 3	grade 4	grade 5
24 h*	48 h*	96 h*	240 h*	480 h*
*** 1 51 5 1		EN14 (570)		

Numbers of hours of resistance to salt spray (Standard EN1670)

INITIAL FRICTION [F]

Measured without the use of damper closer or hydraulic closer stop

	grade 1	grade 2	grade 3
Door of 50 Kg	50 N*	40 N*	30 N*
Door from 51 to 100 Kg	80 N*	60 N*	40 N*
Door from 101 to 330 Kg	100 N*	5 %**	4 %**
Door over 330 Kg	5 %**	4 %**	3 %**

*(10N): 10 newton correspond to a force of approx. 982 g to start movement of panel **Percentage of the mass

DURABILITY [D]

grade 1	grade 2	grade 3	grade 4	grade 5	grade 6
5 000 c*	10 000 c*	25 000 c*	50 000 c*	75 000 c*	100 000 c*
*Number of cycles					

Mantion certifies* the performance of its fittings for sliding doors and gives you the guaranty of high quality products.

The different Mantion products have been designed, produced and tested to be used together. In order to avoid any technical problem or early use of fittings, require MANTION products.

* This guaranty of durability applies to complete sets of Mantion products: tracks, rollers, brackets, stops and guides which are used and installed according to Mantion instructions (capacity and number of cycles).

SUMMARY - Sliding systems for glass doors



STRAIGHT SLIDING DOORS

	[]	- MAGLASS PINCE 80®06 Capacity/Door: 80 kg - Track: aluminium - Door thickness: 8-10-12 mm
Nº CONT	[]	- SAFGLASS PINCE 80® 08 Capacity/Door: 80 kg - Track: aluminium - Door thickness: 8-10-12 mm
	[]	- SAFGLASS PINCE 120®
	[]	- SAFGLASS SYNCHRO®14 Capacity/Door: 80 kg - Track: aluminium - Door thickness: 8-10-12 mm
		- <i>INTEC</i> ®
POCKET SLIDING DOOR	S	
	Π	- SAFGLASS-INSIDE®
AUTOMATISMS		
AUTOMATISMS	ويا	- SOFTCLOSE-GLASS®
AUTOMATISMS	Ь П	
AUTOMATISMS	لیا آ	Capacity/Door: 80 kg - Self closing system - Door thickness: 8-10 mm - <i>SAFGLASS-POWER</i> ®
	LJ C ORS ON	Capacity/Door: 80 kg - Self closing system - Door thickness: 8-10 mm - <i>SAFGLASS-POWER</i> ®
	0	Capacity/Door: 80 kg - Self closing system - Door thickness: 8-10 mm - SAFGLASS-POWER®





- OPENTEC F80®
- OPENTECF FWF100 ®
- OPENTEC FMF®



READY-10-	INSTALL SET - 1 LEAF OF 80 KG MAX.
Item Nr.	Description
GE7001	Set for one 8/10/12 mm door including: - 1 raw aluminium track 11145 - Length = 2 m. - 1 gear GE4201 For maximum opening of 0.96 m.
TRACK	

Raw aluminium track, 32.1 x 26.4 mm cross-section drilled every 0.44 m, 11145/... in lengths of 4 or 6 m.

GEAR MAGLASS PINCE 80

Gear for one 8/10/12 mm door including: - 2 mountings with precision bearings - 2 anodised aluminium clamps - Sets of shims for 8, 10 or 12 mm doors - 2 hydraulic door closer end stops - 1 adjustable lower guide made of transparent polycarbonate - Tools and installation instructions		
	GE4201	 2 mountings with precision bearings 2 anodised aluminium clamps Sets of shims for 8, 10 or 12 mm doors 2 hydraulic door closer end stops 1 adjustable lower guide made of transparent polycarbonate

For the best possible smoothness of travel, choose the synchronised fitting according to the weight of the door: How to calculate the weight of a glass door:

W = 2.5 X thickness of door (in mm) X surface area of door (in m²)

GEAR FOR MAGLASS PINCE 80 SYNCHRONISED FOR DOUBLE DOOR (2.2 M OPENING MAX.)

W* < 60 KG	60 KG < W*< 100 KG	100 KG < W* < 140 KG	140 KG < W* < 160 KG
GE5001	GE5002	GE5003	GE5004

Gear for two 8/10/12 mm doors including:

- 4 mountings with precision bearings
- 4 anodised aluminium clamps (incl. sets of shims for 8, 10 or 12 mm doors) - 2 end stops
- 2 return pulleys
- 1 cable 1.5 mm Ø 10 m long
- Fasteners on clamps
- 2 adjustable lower guides made of transparent polycarbonate
- Tools and installation instructions

* W = total weight of both glass doors

ACCESSORIES		
Item Nr.	Description	
M66	Damper closer system for gentle closing of doors (over 100 mm) Damper automatically follows door to its closed position.	
2529	Reinforced angle plate for wall-fixing of the track, supplied with screws, nut and washer. Height = 23 mm - Length = 30 mm - Thickness 30/10.	

See accessories p. 36



Straight sliding system for glass doors

MAGLASS PINCE 80®

See details of the standa	rd EN 1527 page 4
CAPACITY/DOOR	80 KG
DOOR THICKNESS	8 - 10 - 12 MM
TRACK	ALUMINIUM
MOVEMENT	STRAIGHT



durability






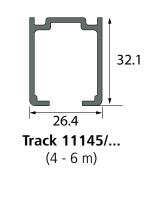


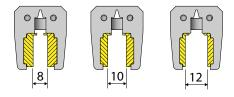


Straight sliding system for 8, 10 or 12 mm glass doors, up to 80 Kg

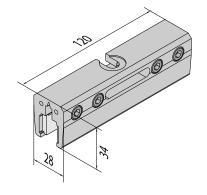
- Clamp is suitable for Securit glass and does not require any drilling of the glass panel.
- Convenience ensured thanks to the SAFSTOP system (hydraulic end stop), allowing you to stop the door in an open or closed position.







Clamps supplied with 3 sets of shims for 8, 10 or 12 mm doors



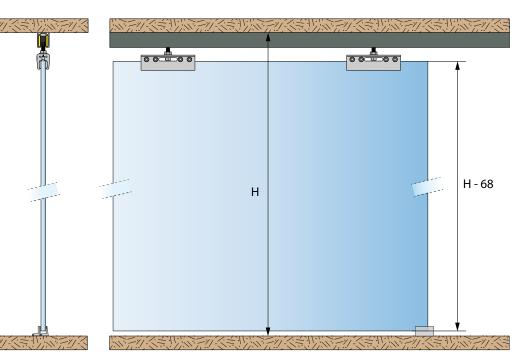
CLEVER:

Rollers equipped with a ball joint that improves the robustness of the system and adjusts to any mounting location defects

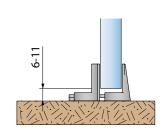


ball joint

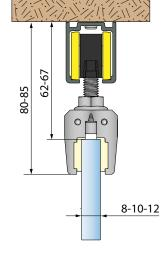
MAGLASS PINCE 80®



 $\mathbf{H} = opening$



Mounting with guide 1124



Fixing on the ceiling







TRACKS & PELMETS		
Item Nr.	Description	
11108/	Anodised aluminium track, 33 x 27 mm cross-section drilled every 0.44 m, in lengths of 2 / 2.5 / 3 / 4 / 5 or 6 m.	
11013	Angled (sliding) bracket for wall mounting of track. Fastened every 0.44 m.	
11013 D	Dual (sliding) bracket for wall mounting of 2 tracks 11108/ (distance between centres of axes = 47 mm). Fastened every 0.44 mm.	
11011/	Snap-on anodised aluminium pelmet*. To be used for ceiling mounting. Height = 63 mm - Length = 2 / 4 or 6 m.	
11041/	Snap-on anodised aluminium pelmet*. To be used for wall mounting. Height = 86 mm - Length = 2 / 3 / 4 or 6 m.	
11045	Set of painted aluminium end pieces for 11041/ pelmets*RAL5803 (anodised effect).	

GEAR FOR SAFGLASS PINCE 80

GA4201	Gear for one 8 mm door including: - 2 rollers with precision bearings + installation template - 2 anodised aluminium clamps - 1 hydraulic closer stop + 1 damper closer system M66 - 1 stainless steel lower guide - 1 spirit level for the track adjustment (buly®) - 2 cleaning wipes for the degreasing of the glass before clamp fitting - Installation instructions
GA4202	Ditto for 1 door 10 mm thick

See accessories p. 36

8 mm door	10 mm door	Aluminium clamp coverings (pelmets + end pieces)	
CLAMP CO	CLAMP COVERING* (only covers clamp)		
GA4020	GA4320	The kit includes 4 clamp pelmets and 4 end pieces. Length of clamp pelmets = 169 mm	
LONG CLAMP COVERING* (covers entire width of door)			
GA4021	GA4321	The kit includes 2 clamp pelmets and 2 end pieces. Length of pelmets = 631 mm (635 mm door)	
GA4022	GA4322	Ditto with pelmet length = 651 mm (655 mm door)	
GA4023	GA4323	Ditto with pelmet length = 681 mm (685 mm door)	
GA4024	GA4324	Ditto with pelmet length = 731 mm (735 mm door)	
GA4025	GA4325	Ditto with pelmet length = 751 mm (755 mm door)	
GA4026	GA4326	Ditto with pelmet length = 781 mm (785 mm door)	
GA4027	GA4327	Ditto with pelmet length = 831 mm (835 mm door)	
GA4028	GA4328	Ditto with pelmet length = 851 mm (855 mm door)	
GA4029	GA4329	Ditto with pelmet length = 881 mm (885 mm door)	
GA4030	GA4330	Ditto with pelmet length = 931 mm (935 mm door)	
GA4031	GA4331	Ditto with pelmet length = 951 mm (955 mm door)	
GA4032	GA4332	Ditto with pelmet length = 981 mm (985 mm door)	
GA4033	GA4333	Ditto with pelmet length = 1031 mm (1035 mm door)	
GA4034	GA4334	Ditto with pelmet length = 1051 mm (1055 mm door)	

* Coverings are made of anodised aluminium. They are available in raw aluminium (to be painted) or painted on request in your choice of RAL colour

Straight sliding Systems for glass doors / **8-10 mm** SAFGLASS PINCE 80 ®

See details of the standa	ard EN 1527 page 4 $\begin{array}{c} \mathcal{O} \\ \mathcalO \\ $
CAPACITY/DOOR	80 KG
DOOR THICKNESS	8 - 10 MM
TRACK	ALUMINIUM
MOVEMENT	STRAIGHT





durability





* Pelmets and end pieces are available in raw aluminium (to be painted) or painted on request in your choice of RAL colour



Note: Clamp pelmets are optional





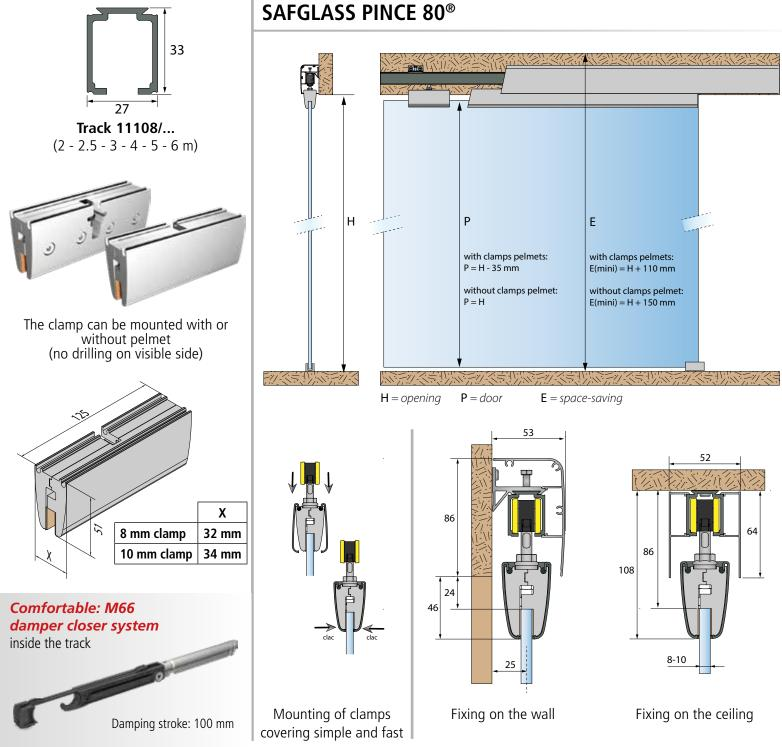





Straight sliding Systems for glass doors of 8 or 10 mm thickness, combining refined design with smooth rolling.

- Thanks to the clamp, there is no need to drill the glass in any way.
- Confortable: the damper closer system M66 for gentle closing of doors (automatically follows door to its closed position over 100 mm); and hydraulic closer stop allows doors to open softly.
- Practical: the clamp can be mounted with or without pelmet (no drilling on the visible side).
- Clever: Rollers equipped with a ball joint that improves the robustness of the system and adjusts to any mounting location defects.





MANTION



TRACKS & PELMETS		
Item Nr.	Description	
11108/	Anodised aluminium track, 33 x 27 mm cross-section drilled every 0.44 m, in lengths of 2 / 2.5 / 3 / 4 / 5 or 6 m.	
11013	Angled (sliding) bracket for wall mounting of track. Fastened every 0.44 m.	
11013 D	Dual (sliding) bracket for wall mounting of 2 tracks 11108/ (distance between centres of axes = 47 mm). Fastened every 0.44 mm.	
11011/	Snap-on anodised aluminium pelmet*. To be used for ceiling mounting. Height = 63 mm - Length = 2 / 4 or 6 m.	
11041/	Snap-on anodised aluminium pelmet*. To be used for wall mounting. Height = 86 mm - Length = 2 / 3 / 4 or 6 m.	
11045	Set of painted aluminium end pieces for 11041/ pelmets*RAL5803 (anodised effect).	

GEAR FOR SAFGLASS PINCE 80

03	<u>Gear for one 12 mm door including:</u> - 2 rollers with precision bearings + installation template - 2 anodised aluminium clamps - 1 hydraulic closer stop + 1 damper closer system M66 - 1 stainless steel lower guide - 1 spirit level for the track adjustment (buly®) - 2 cleaning wipes for the degreasing of the glass before clamp fitting - Installation instructions

See accessories p. 36

GA42

CLAMP COVERING* (only covers clamp)		
GA4120	Aluminium covering for 12 mm clamp consisting of 4 clamp pelmets and 4 end pieces. Length of clamp pelmets = 194 mm	
GA4420	Aluminium covering for 15 mm clamp consisting of 4 clamp pelmets and 4 end pieces. Length of clamp pelmets = 194 mm	
LONG CLAMP COVERING* (covers entire width of door)		
GA4121	Aluminium covering for 12 mm clamp consisting of 2 clamp pelmets and 2 end pieces. Length of clamp pelmets = 1.5 m (cut to length)	
GA4123	Aluminium covering for 12 mm clamp consisting of 2 clamp pelmets and 2 end pieces. Length of clamp pelmets = 3 m (cut to length)	

* Coverings are made of anodised aluminium. They are available in raw aluminium (to be painted) or painted on request in your choice of RAL colour

Straight sliding Systems for glass doors / **12 mm SAFGLASS PINCE 80** ®

CAPACITY/DOOR 80 KG DOOR THICKNESS 12 MM TRACK ALUMINIUM	See details of the standa	ard EN 1527 page 4	01000 D Friting 2 6 3
TRACK ALUMINIUM	CAPACITY/DOOR	80 KG	100 000 cycles
	DOOR THICKNESS	12 MM	
	TRACK	ALUMINIUM	
MOVEMENT STRAIGHT	MOVEMENT	STRAIGHT	







* Pelmets and end pieces are available in raw aluminium (to be painted) or painted on request in your choice of RAL colour

11041/...*



Note: Clamp pelmets are optional



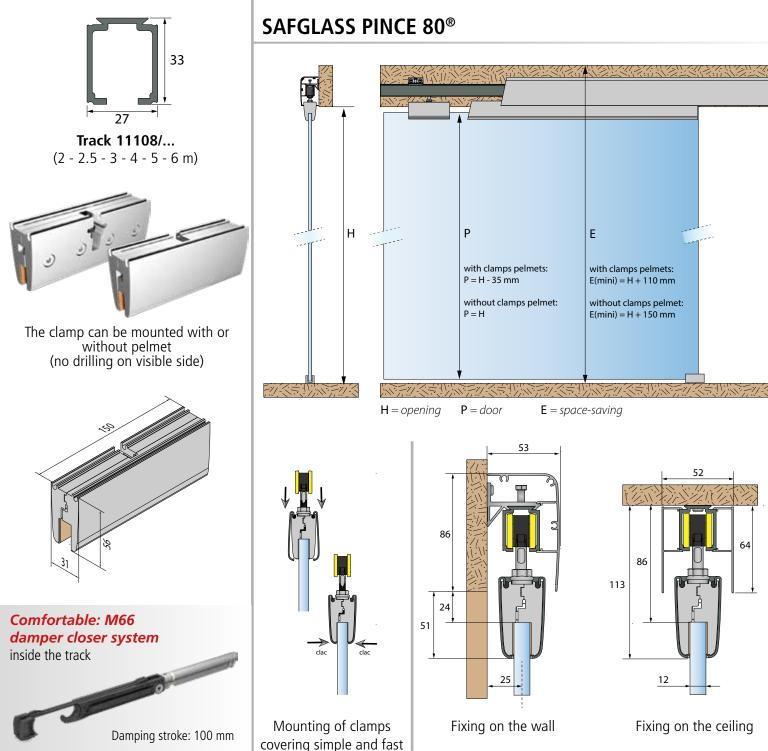




Straight sliding Systems for glass doors of 12 mm thickness, combining refined design with smooth rolling.

- Thanks to the clamp, there is no need to drill the glass in any way.
- Confortable: the damper closer system M66 for gentle closing of doors (automatically follows door to its closed position over 100 mm); and hydraulic closer stop allows doors to open softly.
- Practical: the clamp can be mounted with or without pelmet (no drilling on the visible side).
- Clever: Rollers equipped with a ball joint that improves the robustness of the system and adjusts to any mounting location defects.









TRACKS & PELMETS		
Item Nr.	Description	
11312/	Anodised aluminium track, 37.4 x 28 mm cross-section drilled every 0.3 m, in lengths of 2 / 3 / 5 or 6 m	
11013	Angled (sliding) bracket for wall mounting of track. Fastened every 0.3 m.	
11031/	Snap-on anodised aluminium pelmet*. To be used for ceiling mounting. Height = 67 mm - Length = 2 or 3 m	
11041/	Snap-on anodised aluminium pelmet*. To be used for wall mounting. Height = 86 mm - Length = 2 / 3 / 4 or 6 m.	
11045	Set of painted aluminium end pieces for 11041/ pelmets*RAL5803 (anodised effect).	

GEAR FOR SAFGLASS PINCE 120

GA4204	Gear for one 12 mm door including: - 2 rollers with precision bearings + installation template (STAINLESS screws, bolts and bearings) - 2 anodised aluminium clamps - 2 claw stops - 1 stainless steel lower guide - 1 spirit level for the track adjustment (buly®) - 2 cleaning wipes for the degreasing of the glass before clamp fitting - Installation instructions		
GA4205	Ditto for 1 door 15 mm thick (without lower guide)		

Innovation 2018: M68!

M68

Damper closer system for gentle closing of doors. Damper automatically follows door to its closed position. Weigth of the door: **81-->120 Kg**. Width of the door: **700 mm min** for one M68 and **900 mm min** for two M68. Operating temperature: **10°C-->40°C**.

CLAMP COVERING* (only covers clamp)		
GA4120	Aluminium covering for 12 mm clamp consisting of 4 clamp pelmets and 4 end pieces. Length of clamp pelmets = 194 mm	
GA4420	Aluminium covering for 15 mm clamp consisting of 4 clamp pelmets and 4 end pieces. Length of clamp pelmets = 194 mm	
LONG CLAMP COVERING* (covers entire width of door)		
GA4121	Aluminium covering for 12 mm clamp consisting of 2 clamp pelmets and 2 end pieces. Length of clamp pelmets = 1.5 m (cut to length)	
GA4123	Aluminium covering for 12 mm clamp consisting of 2 clamp pelmets and 2 end pieces. Length of clamp pelmets = 3 m (cut to length)	
GA4421	Aluminium covering for 15 mm clamp consisting of 2 clamp pelmets and 2 end pieces. Length of clamp pelmets = 1.5 m (cut to length)	
GA4423	Aluminium covering for 15 mm clamp consisting of 2 clamp pelmets and 2 end pieces. Length of clamp pelmets = 3 m (cut to length)	

* Coverings are made of anodised aluminium. They are available in raw aluminium (to be painted) or painted on request in your choice of RAL colour See accessories p. 36

Straight sliding Systems for glass doors / **12-15 mm SAFGLASS PINCE 120** ®

See details of the stand	ard EN 1527 page 4
CAPACITY/DOOR	120 KG
DOOR THICKNESS	12 - 15 MM
TRACK	ALUMINIUM
MOVEMENT	STRAIGHT





durability





* Pelmets and end pieces are available in raw aluminium (to be painted) or painted on request in your choice of RAL colour

11041/...*



Note: Clamp pelmets are optional



Innovation 2018!


M68

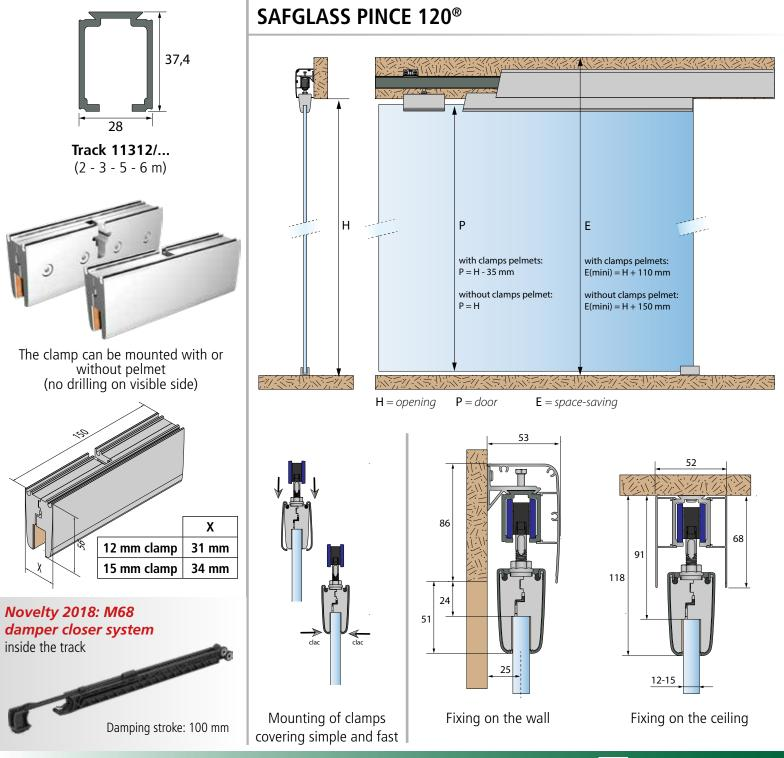




Straight sliding Systems for glass doors of 12 or 15 mm thickness, combining refined design with smooth rolling.

- Thanks to the clamp, there is no need to drill the glass in any way.
- Confortable: the damper closer system M68 for gentle closing of doors (automatically follows door to its closed position over 100 mm).
- Practical: the clamp can be mounted with or without pelmet (no drilling on the visible side).
- Clever: Rollers equipped with a ball joint that improves the robustness of the system and adjusts to any mounting location defects.







WANTION

TRACKS & PELMETS		
Item Nr. Description		
11108/	Anodised aluminium track, 33 x 27 mm cross-section drilled every 0.44 m, in lengths of 2 / 2.5 / 3 / 4 / 5 or 6 m.	
11011/	Snap-on anodised aluminium pelmet*. To be used for ceiling mounting. Height = 63 mm - Length = 2 / 4 or 6 m.	
11041/	Snap-on anodised aluminium pelmet*. To be used for wall mounting. Height = 86 mm - Length = 2 / 3 / 4 or 6 m.	
11045	Set of painted aluminium end pieces for 11041/ pelmets*RAL5803	

GEAR FOR SAFGLASS PINCE 80 SYNCHRONISED - 8 MM FOR DOUBLE DOOR (2.2 M OPENING MAX.)

Gear for two 8 mm doors including:

- 4 rollers with precision bearings and 4 aluminium clamps
- 2 end stops 11213N

GA5071

GA5072

GA5073

- 2 damper closer systems M66
- 1 cable 1.5 mm Ø 10 m long
- 1 translucent adhesive seal to be fitted on door edge to dampen closure. L = 3 m.
- Fasteners on short clamps
- 2 lower guides in stainless steel
- 1 spirit level for the track adjustment (buly®)
- 4 cleaning wipes for the degreasing of the glass before clamp fitting
- Tools and installation instructions

GEAR FOR SAFGLASS PINCE 80 SYNCHRONISED - 10 MM FOR DOUBLE DOOR (2.2 M OPENING MAX.)

- Gear for two 10 mm doors including:
 - 4 rollers with precision bearings and 4 aluminium clamps
 - 2 end stops 11213N
 - 2 damper closer systems M66
- 1 cable 1.5 mm Ø 10 m long
- 1 translucent adhesive seal to be fitted on door edge to dampen closure. L = 3 m. - Fasteners on short clamps
 - 2 lower guides in stainless steel

 - 1 spirit level for the track adjustment (buly®) - 4 cleaning wipes for the degreasing of the glass before clamp fitting
- Tools and installation instructions

GEAR FOR SAFGLASS PINCE 80 SYNCHRONISED - 12 MM FOR DOUBLE DOOR (2.2 M OPENING MAX.)

- Gear for two 12 mm doors including:
- 4 rollers with precision bearings and 4 aluminium clamps
- 2 end stops 11213N
- 2 damper closer systems M66
- 1 cable 1.5 mm Ø 10 m long
- 1 translucent adhesive seal to be fitted on door edge to dampen closure. L = 3 m.
 - Fasteners on short clamps
 - 2 lower guides in stainless steel
 - 1 spirit level for the track adjustment (buly®)
- 4 cleaning wipes for the degreasing of the glass before clamp fitting
- Tools and installation instructions

MANTION

See accessories p. 36

Synchronised straight sliding system for double glass door / 8-10-12 mm

SAFGLASS SYNCHRO®

See details of the standard EN 1527 page 4 Synchronised sliding systems are not concerned by the standard EN 1527 100 000 C CAPACITY/DOOR 80 KG DOOR THICKNESS 8 - 10 - 12 MM TRACK ALUMINIUM STRAIGHT MOVEMENT



* Pelmets and end pieces are available in raw aluminium (to be painted) or painted on request in your choice of RAL colour

See clamps covering p. 8 and 10





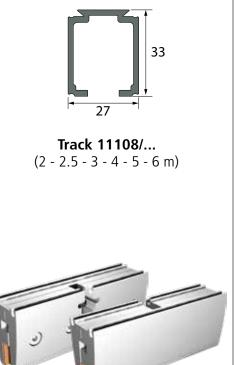
The choice of synchronisation system is based on the thickness of the glass.

Synchronised straight sliding system for double glass door of 8 $\,$ - 10 or 12 mm thickness, combining refined design with smooth rolling.

- The choice of synchronisation system is based on the thickness of the glass and on the weight of the doors.
- Thanks to the clamp, there is no need to drill the glass in any way.
- Practical: the clamp can be mounted with or without pelmet (no drilling on the visible side).
- Clever: Rollers equipped with a ball joint that improves the robustness of the system and adjusts to any mounting location defects.



Е



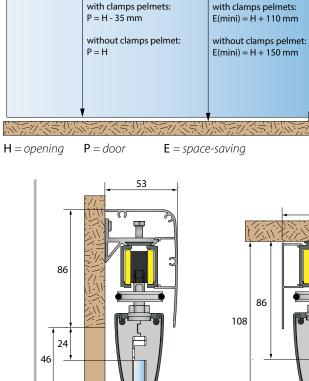
The clamp can be mounted with or without pelmet (no drilling on visible side)

CLEVER:

Rollers equipped with a ball joint that improves the robustness of the system and adjusts to any mounting location defects

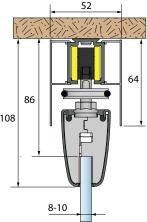
— ball joint

Mounting of clamps covering simple and fast



Fixing on the wall

Ρ



Fixing on the ceiling

SAFGLASS SYNCHRO®

Н

MANTION





WANTION

Set includes: - 1 anodised aluminium track with wall mounting holes - cut to length - 1 anodised aluminium track pelmet - cut to length - 1 roller kit with clamps and damper - 2 end stops - 2 anodised aluminium end caps - 2 fastening clips for pelmet - 1 lower guide		
- Installation instructions and tools		
Item Nr.	Description	
GB0100	For opening of 0.73 m to 0.83 m	
GB0101	For opening of 0.83 m to 0.93 m	
GB0102	For opening of 0.93 m to 1.13 m	
GB0103	For opening of 1.13 m to 1.33 m	

READY-TO-INSTALL SET - 1 LEAF - THICKNESS 8 AND 10 MM

READY-TO-INSTALL SET - 2 LEAVES - THICKNESS 8 AND 10 MM

Set includes:

- 1 anodised aluminium track with wall mounting holes cut to length
- 1 anodised aluminium track pelmet cut to length
- 2 roller kits with clamps and dampers
- 4 end stops
- 2 anodised aluminium end caps
- 3 fastening clips for pelmet
- 2 lower guides and 1 translucent adhesive seal for door edge

- Installation instructions and tools

Item Nr.	Description
GB0111	For opening of 1.53 m to 1.73 m
GB0113	For opening of 1.73 m to 1.93 m
GB0115	For opening of 1.93 m to 2.13 m
GB0117	For opening of 2.13 m to 2.33 m
GB0119	For opening of 2.33 m to 2.53 m

READY-TO-INSTALL SET - 2 SYNCHRONISED LEAVES THICKNESS 8 AND 10 MM

Set includes:

- 1 anodised aluminium track with wall mounting holes cut to length
- 1 anodised aluminium track pelmet cut to length
- 2 roller kits with clamps and damperss - 1 cable-operated synchronisation kit
- 4 end stops

16

- 2 anodised aluminium end caps
- 3 fastening clips for pelmet
 2 lower guides and 1 translucent adhesive seal for door edge
- Installation instructions and tools

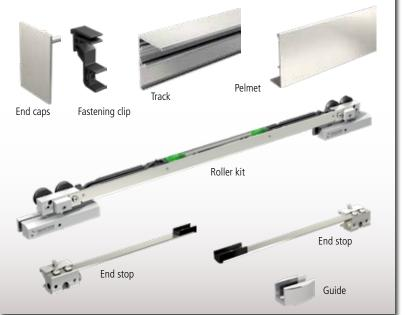
Item Nr.	Description
GB0110	For opening of 1.33 m to 1.53 m
GB0112	For opening of 1.53 m to 1.73 m
GB0114	For opening of 1.73 m to 1.93 m
GB0116	For opening of 1.93 m to 2.13 m
GB0118	For opening of 2.13 m to 2.33 m
GB0120	For opening of 2.33 m to 2.53 m

Straight sliding system for glass door / Fixing on the wall **INTEC®**


See details of the standar	d EN 1527 page 4	$\begin{array}{c} \begin{array}{c} \begin{array}{c} \\ \end{array} \\ \end{array} \\ \end{array} \\ \begin{array}{c} \end{array} \\ \end{array} \\ \end{array} \\ \end{array} \\ \begin{array}{c} \end{array} \\ \end{array} \\ \end{array} \\ \end{array} \\ \end{array} \\ \begin{array}{c} \end{array} \\ \end{array} $
CAPACITY/DOOR	80 KG	100 000 cycle
DOOR THICKNESS	8 - 10 MM	
TRACK	ALUMINIUM	
MOVEMENT	STRAIGHT	

durability











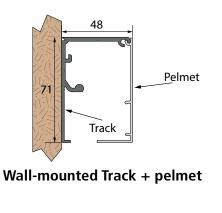
Straight sliding system for single or double panels of 8 or 10 mm thickness. The clamps are integrated in the track for invisible fittings.

- Practice: 1 set for both panels thickness
- The smallest door/wall clearance on the market: from 7 to 18 mm (adjustable)
- Quick and easy installation: one-piece hanger/damper kit

INTEC[®]

- Integrated door closing damper (closing and opening)
- Wall-mounted installation





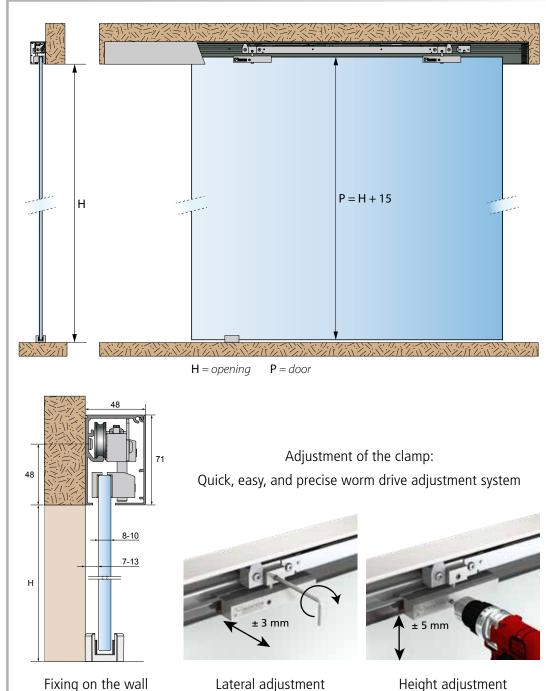




Easy mounting of the pelmet

Fixing on the wall









READY-TO-INSTALL SET - 1 LEAF - THICKNESS 8 AND 10 MM

Set includes:

- 1 anodised aluminium track with ceiling mounting holes cut to length
- 1 anodised aluminium track pelmet cut to length
- 1 roller kit with clamps and damper
- 2 end stops
- 2 anodised aluminium end caps
- 2 fastening clips for pelmet
- 1 lower guide - Installation instructions and tools

Item Nr.	Description
GB0200	For opening of 0.73 m to 0.83 m
GB0201	For opening of 0.83 m to 0.93 m
GB0202	For opening of 0.93 m to 1.13 m
GB0203	For opening of 1.13 m to 1.33 m

READY-TO-INSTALL SET - 2 LEAVES - THICKNESS 8 AND 10 MM

Set includes:

- 1 anodised aluminium track with ceiling mounting holes cut to length
- 1 anodised aluminium track pelmet cut to length
- 2 roller kits with clamps and dampers
- 4 end stops
- 2 anodised aluminium end caps
- 3 fastening clips for pelmet
- 2 lower guides and 1 translucent adhesive seal for door edge
- Installation instructions and tools

Item Nr.	Description

item w.	Description
GB0211	For opening of 1.53 m to 1.73 m
GB0213	For opening of 1.73 m to 1.93 m
GB0215	For opening of 1.93 m to 2.13 m
GB0217	For opening of 2.13 m to 2.33 m
GB0219	For opening of 2.33 m to 2.53 m

READY-TO-INSTALL SET - 2 SYNCHRONISED LEAVES THICKNESS 8 AND 10 MM

Set includes:

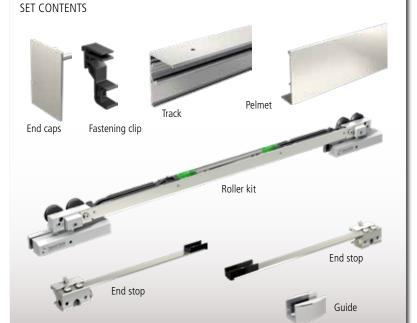
- 1 anodised aluminium track with ceiling mounting holes cut to length
- 1 anodised aluminium track pelmet cut to length
- 2 roller kits with clamps and damperss
- 1 cable-operated synchronisation kit - 4 end stops
- 2 anodised aluminium end caps
- 3 fastening clips for pelmet
- 2 lower guides and 1 translucent adhesive seal for door edge - Installation instructions and tools

Item Nr.	Description
GB0210	For opening of 1.33 m to 1.53 m
GB0212	For opening of 1.53 m to 1.73 m
GB0214	For opening of 1.73 m to 1.93 m
GB0216	For opening of 1.93 m to 2.13 m
GB0218	For opening of 2.13 m to 2.33 m
GB0220	For opening of 2.33 m to 2.53 m

Straight sliding system for glass door / fixing on the ceiling **INTEC®**

durability

See details of the standar	
CAPACITY/DOOR	80 KG
DOOR THICKNESS	8 - 10 MM
TRACK	ALUMINIUM
MOVEMENT	STRAIGHT










Straight sliding system for single or double panels of 8 or 10 mm thickness. The clamps are integrated in the track for invisible fittings.

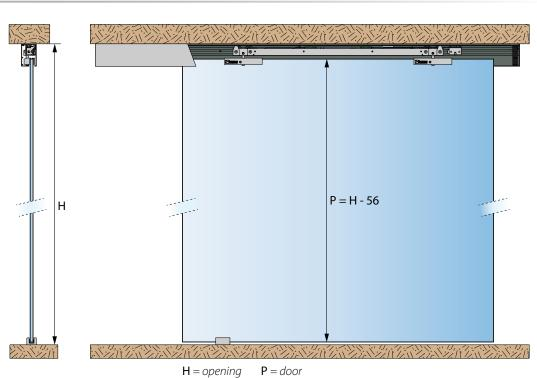
- Practice: 1 set for both panels thickness
- The smallest door/wall clearance on the market: from 7 to 18 mm (adjustable)
- Quick and easy installation: one-piece hanger/damper kit
- Integrated door closing damper (closing and opening)
- Ceiling-mounted installation

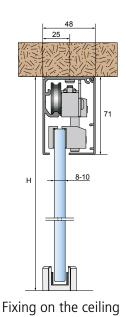





Easy mounting of the pelmet







Adjustment of the clamp: Quick, easy, and precise worm drive adjustment system



Lateral adjustment

± 5 mm

Height adjustment





TRACKS AND PELMET - ITEMS AVAILABLE BY PIECE		
Item Nr.	Description	
GB6010	Anodised aluminium track. Length = 6 m^*	
GB5015	Drilling jig for track GB6010 .	
GB6310	Anodised aluminium Profile for installation of the fixed glass panel. To be screwed on the track - Length = 6 m*	
GB6000	Anodised aluminium pelmet to be clipped on the track. Length = 6 m^*	
GB6320	Anodised aluminium Profile to hide the fixed partition in the opening bay . Length = 3 \ensuremath{m}^*	
GB6331	Anodised aluminium U-Profile to be screwed into floor and wall to retain the fixed glass partition - Length = 3 $\rm m^{*}$	
GB6330	Anodised aluminium U-Profile to be screwed into floor and wall to retain the fixed glass partition - Length = 6 $\rm m^{\star}$	
GB5350	Grey seal for glass, lengths upon request.	
GB5351	Translucent adhesive seal for sticking on the edge of the glass panel. Length $= 3 \text{ m}$	
GB3000	Set of anodised aluminium end caps.	
GB3300	Set of anodised aluminium end caps with fixed glass partition.	
GB5355	Stainless steel end caps for U-Profile. Suitable for references GB6330 and GB6331.	

GEAR FOR 1 LEAF -THICKNESS 8 AND 10 MM

GB5000	Hardware for opening of 0.73 m to 0.83 m including: - 1 roller kit with clamps and damper - 2 end stops - 2 fastening clips for pelmet - 1 lower guide - Installation instructions and tools
GB5001	Hardware for opening of 0.83 m to 1.33 m including: - 1 roller kit with clamps and damper - 2 end stops - 2 fastening clips for pelmet - 1 lower guide - Installation instructions and tools

GEAR FOR 2 SYNCHRONISED LEAVES -THICKNESS 8 AND 10 MM

GEAK FOR 2 STINCHROWISED LEAVES -THICKNESS & AND TO WI		
GB5002	Hardware for opening of 1.33 m to 1.53 m including: - 2 roller kits with clamps and dampers - 1 cable-operated synchronisation kit - 4 end stops - 3 fastening clips for pelmet - 2 lower guides and 1 translucent adhesive seal for door edge - Installation instructions and tools	
GB5003	Hardware for opening of 1.53 m to 1.73 m including: - 2 roller kits with clamps and dampers - 1 cable-operated synchronisation kit - 4 end stops - 3 fastening clips for pelmet - 2 lower guides and 1 translucent adhesive seal for door edge - Installation instructions and tools	
GB5004	Hardware for opening of 1.73 m to 2.53 m including: - 2 roller kits with clamps and dampers - 1 cable-operated synchronisation kit - 4 end stops - 3 fastening clips for pelmet - 2 lower guides and 1 translucent adhesive seal for door edge - Installation instructions and tools	

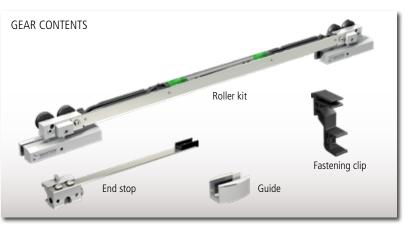
MANTION

Straight sliding system for glass door / Ceiling-mounted installation with fixed glass partition **INTEC®** durability

CAPACITY/DOOR 80 KG	See details of the standar		Corrosion D Frithers
	CAPACITY/DOOR	80 KG	100 000 cycle
DOOR THICKNESS 8 - TO MM	DOOR THICKNESS	8 - 10 MM	
TRACK ALUMINIUM	TRACK	ALUMINIUM	
MOVEMENT STRAIGHT	MOVEMENT	STRAIGHT	



special length on request





See accessories p. 36

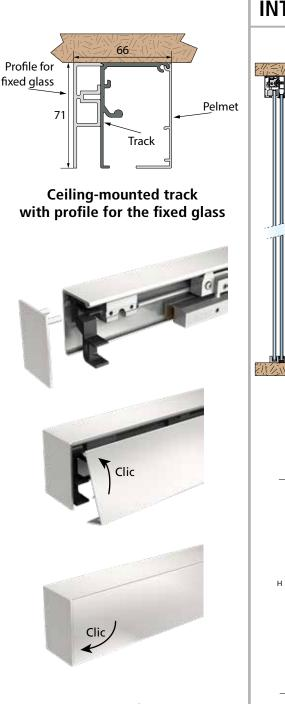
20

Straight sliding system for single or double panels of 8 or 10 mm thickness. The clamps are integrated in the track for invisible fittings.

- Practice: 1 set for both panels thickness
- The smallest door/wall clearance on the market: from 7 to 18 mm (adjustable)
- Quick and easy installation: one-piece hanger/damper kit
- Integrated door closing damper (closing and opening)
- Ceiling-mounted installation with fixed glass partition

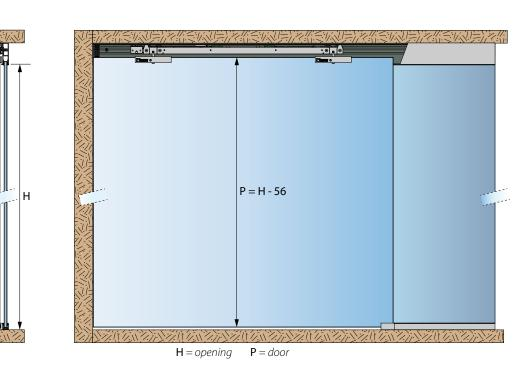
Ceiling-mounted installation with fixed glass partition

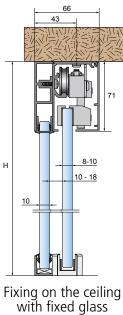
8 - 10 mm




Easy mounting of the pelmet

INTEC[®]






Adjustment of the clamp: Quick, easy, and precise worm drive adjustment system



Lateral adjustment



Height adjustment



NTEC



MANTION

SET FOR SINGLE	DOOR (8 MM)					
ITEM. NR	Opening LO x HO	Free Passage Lp Flush pull / bar pull	Space RQT LT x HT	Finished Wall	Internal Passage	Door* L x H
SAF-INSIDECO70	695 x 2040	695 / 595	1510 x 2140	100	55	735 x 2015
SAF-INSIDECO80	795 x 2040	795 / 695	1710 x 2140	100	55	835 x 2015
SAF-INSIDECO789F	AF-INSIDEC0789F Cladding kit for MDF door frame - suitable for both items above					*8 mm THK 80 Kg max
SAF-INSIDECO90	895 x 2040	895 / 795	1910 x 2140	100	55	935 x 2015
SAF-INSIDECO100	995 x 2040	995 / 895	2110 x 2140	100	55	1035 x 2015
SAF-INSIDECO9109F	Cladding kit for	MDF door frame - suitable	e for both items above			*8 mm THK 80 Kg max

SET FOR DOUBLE	E DOOR (8 N	DOOR (8 MM)				
ITEM. NR	Opening LO x HO	Free Passage Lp Flush pull / bar pull	Space RQT LT x HT	Finished Wall	Internal Passage	Door* L x H
SAF-INSIDECO140	1385 x 2040	1385 / 1185	2915 x 2140	100	55	735 x 2015
SAF-INSIDECO160	1585 x 2040	1585 / 1385	3315 x 2140	100	55	835 x 2015
SAF-INSIDECO469F	Cladding kit for	MDF door frame - suitable	for both items above			*8 mm THK 80 Kg max
SAF-INSIDECO180	1785 x 2040	1785 / 1585	3715 x 2140	100	55	935 x 2015
SAF-INSIDECO200	1985 x 2040	1985 / 1785	4115 x 2140	100	55	1035 x 2015
SAF-INSIDEC0829F	Cladding kit for	MDF door frame - suitable	for both items above			*8 mm THK 80 Kg max

SYNCHRONISATION KIT FOR DOUBLE DOORS

 Kit for synchronising 2 8 mm doors (2.20 m opening max.): 2 return pulleys 1 cable 1.5 mm Ø 10 m long 2 clamps and 3 mounting brackets Fixing screw and installation instructions 	
SEAL	
GB5351	Translucent adhesive seal for sticking on the edge of the glass panel. Length $=$ 3 m.
66JN/250	Black adhesive seal for sticking on the edge of the glass panel. Length $= 2.5$ m.

Frame for sliding pocket glass doors **SAFGLASS-INSIDE** ®

S	See details of the standard	d EN 1527 page 4	Corrosion D	Friction F
CAPACITY	/DOOR	80 KG	700 000	ycle
DOOR THI	CKNESS	8 MM		
TRACK		ALUMINIUM		
MOVEMEN	ΙT	STRAIGHT		
MOVEMEN	NI	STRAIGHT		

durability

SETS composition:

- 1 frame box and galvanised steel structure
- 1 reinforcement on frame side and
- 1 wooden track holder
- 1 assembled aluminium track
- 2 rollers (with ball bearings) + plates
 - 2 end stops (adjustable stop for closing)
- 1 stainless steel guide
- Screws and bolts tool installation instructions

SETS composition:

- 2 frame boxes and galvanised steel structure
- 2 wooded track holders
- 2 assembled aluminium tracks with sleeve
- 4 rollers (with ball bearings) + plates
- 4 end stops (adjustable stop for closing)
- 2 stainless steel guides
- Screws and bolts tool installation instructions

synchronization kit in option.






See accessories p. 36

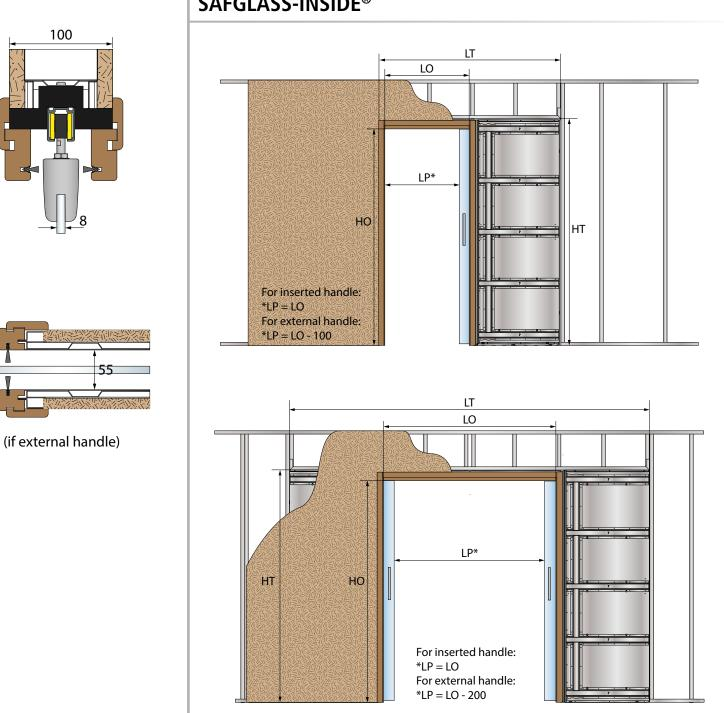


Reinforced frame for sliding pocket glass doors. Suitable for 8 mm glass doors thickness.

- SOLID: Vertical opening reinforcements for higher • inertia making the Mantion frame box one of the most robust on the market
- SILENT: Resulting from many hours of design and testing, our new fittings provide unmatched effortless and silent movement (100 000 cycles guaranteed!)
- PRACTICE: Thanks to the clamp, there is no need to drill the glass in any way.
- CONVENIENT: Door stop (adjustable clamping force) allowing you to lock the door in open or closed position Optional soft-close damper system

100





SAFGLASS-INSIDE[®]





READY-TO-INSTALL SET - THICKNESS 8 MM

Item Nr. Description

Set includes:

- 1 anodised aluminium track
- 1 anodised aluminium track pelmet with 2 ends caps and 2 pelmet brackets
- 2 anodised aluminium clamps*
- 2 rollers with ball bearings mounted on plates
- 1 clamp covering (2 clamp pelmets and 2 end pieces (anodised effect))
- 1 hydraulic brake
- 1 rack
- 1 door closing device (spiral spring)
- 2 stops
- 1 lower guide

- Installation ins	structions and tools
SC-70GA8	For opening of 0.65 m to 0.70 m
SC-80GA8	For opening of 0.75 m to 0.80 m
SC-90GA8	For opening of 0.85 m to 0.90 m
SC-100GA8	For opening of 0.95 m to 1.0 m
SC-145GA8	For opening of 1.40 m to 1.45 m

*Clamp is suitable for Securit glass and does not require any drilling of the glass panel.

READY-TO-INSTALL SET - THICKNESS 10 MM


Set includes: Ditto 8 mm

	Ditto 8 mm se	
	SC-70GA10	For opening of 0.65 m to 0.70 m
	SC-80GA10	For opening of 0.75 m to 0.80 m
SC-90GA10		For opening of 0.85 m to 0.90 m
	SC-100GA10	For opening of 0.95 m to 1.0 m

3012CSC Additionnal rack (L = 570 mm) allowing to increase the closing timing (for kit SC-145GA8 use 2 racks). Timer on the right side: the door stays opened until 60 seconds	OPTION CLOSING		
Timer on the right side: the door stays opened until 60 seconds	3012CSC		
SC-TR before closing		SC-TR	Timer on the right side: the door stays opened until 60 seconds before closing
SC-TL Ditto for the left side		SC-TL	Ditto for the left side

Self closing sliding system for glass doors **SOFTCLOSE-GLASS**®

See details of the standard EN 1527 pag *Operated sliding systems not concerned by	the standard EN 1527
CAPACITY/DOOR	80 KG
DOOR THICKNESS	8 - 10 MM
TRACK	ALUMINIUM
MOVEMENT	STRAIGHT






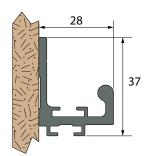
See accessories p. 36



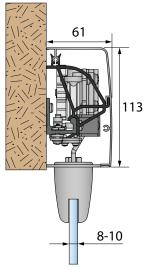
Self closing sliding system designed for aeras that must stay closed. Suitable for doors of 8 and 10 mm thickness.

- PRACTICAL: 5 kits ready to fit for widths of openings from 650 to 1450 mm
- SILENT: Integrated hydraulic brake for a soft and silent closing
- CONFORTABLE: Adjustable closing speed
- DESIGN: Perfect finish with anodized aluminium pelmet (with returns)
- Clamp is suitable for Securit glass and does not require any drilling of the glass panel



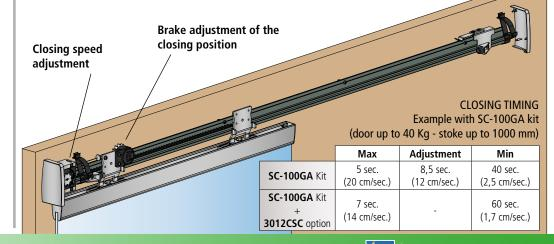


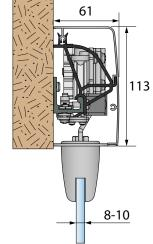
Track SOFTCLOSE-GLASS



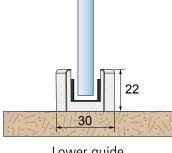
Т Н В H = Door heightLp = Door widthLp $\mathbf{B} = Opening height$ L = Opening width DIMENSIONS:

Opening width (L) Door height (**H**) KIT 8 mm KIT 10 mm Door width (Lp) 650 - 700 L + 55 B - 40 SC-70GA8 SC-70GA10 B - 40 **SC-80GA8** SC-80GA10 750 - 800 L + 55 SC-90GA8 SC-90GA10 850 - 900 L + 55 B - 40 SC-100GA8 SC-100GA10 950 - 1000 L + 55 B - 40 SC-145GA8 SC-145GA10 1400 - 1450 B - 40 L + 55





Vertical section of the system



Lower guide

SOFTCLOSE-GLASS®





Anodised aluminium track, 33 x 27 mm cross-section

Snap-on anodised aluminium pelmet*.

Height = 110 mm - Length = 2 / 3 or 4 m.

To be used for wall mounting.

To be used for wall mounting.

drilled every 0.44 m, in lengths of 2 / 2.5 / 3 / 4 or 6 m.

effect). For drive located on right hand side (front view).

Ditto for drive located on left hand side (front view)

Angled (sliding) bracket for wall mounting of track. Fastened every 0.44 m.

Set of painted plastic end pieces for 11043/... pelmets* RAL5803 (anodised

Motorised straight sliding system for glass door

SAFGLASS POWER®

See details of the standard EN 1527 page 4 *Operated sliding systems not concerned by the standard EN 1527 CAPACITY/DOOR 80 or 2x50 KG DOOR THICKNESS 8 - 10 - 12 MM TRACK ALUMINIUM MOVEMENT STRAIGHT







*Pelmets and end pieces are available in raw aluminium (to be painted) or painted on request in your choice of RAL colour **End pieces are available in raw plastic (to be painted) or painted on request in your choice of RAL colour

SPECIFICATION OF MOTORISED SYSTEM

Item Nr.

11108/...

11013

11043/...

11044 D

11044 G

Description

SPE	PECIFICATION OF MOTORISED SYSTEM					
	8 mm	10 mm	12 mm	SAFGLASS POWER gear for 1 door including:		
A	GA4208	GA4210	GA4212	 2 rollers with precision bearings (long screw) 2 anodised aluminium clamps + 2 cleaning wipes 2 end stops + 1 spirit level (buly[®]) 1 stainless steel lower guide 	+ 🚩 + 🚩 + 📂	
В		10206		<u>Motor kit comprising:</u> - 1 gear motor 10206 - 1 RJ45 extension cable 2 m - 1 built-in control box (Ø 67)	🐨 + 🏹 🙀 + 🥢	
с	GA5011	GA5012	GA5013	Drive kit for 1 door including: - 1 clamp with 1 belt support - 1 pulley and pulley cover		
D	GA5021	GA5022	GA5023	Drive kit for 2 doors including: - 2 clamps with 2 belt supports - 1 pulley and pulley cover	+ + + + +	
E		10172/		Reinforced polyurethane drive belt available in lengths of 2.5 / 5 / 7.5 / 10 / 15 / 25 or 50 m.	NAVI DA	

For a single motorized door you need: A + B + C + EFor a double motorized door you need: 2x A + B + D + E

CLAMP CO	OVERING
8 - 10 MM	See page 8
12 MM	See page 10

ACCESSORIES for controlling the gear motor					
	C0012850	220 V/24 V DC switch mode power supply for gear motor 10206			
	C0004780	Radio transmitter, ideal for renovation: no cables to lay!			
	C0001310	Motion sensor radar with adjustment of bidirectional field via potentiometer			





Motorised straight sliding system for glass door of 8,10 or 12 mm thickness. Designed to combine the aesthetic, the smoothness and comfort of sliding.

- Ideal for rooms dedicated to limited mobility persons
- To be used for wall fixing application. The pelmets cover the track and the motorization allowing a perfect finish
- Thanks to the clamp, there is no need to drill the glass in any way



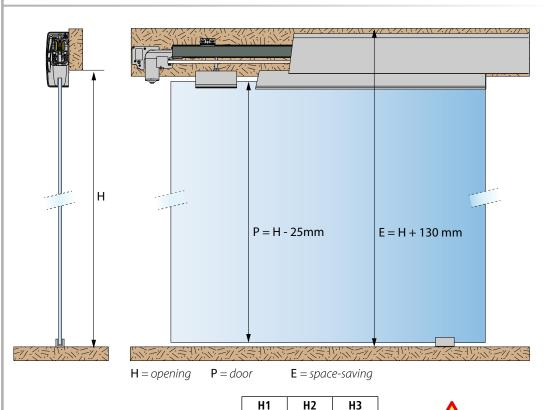


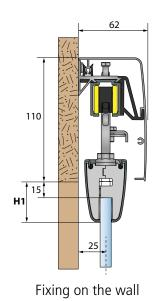


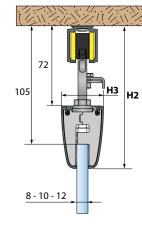
- Wired or remote control (HF 433.92 MHz)
- Operating temperature 5-50 °C
- Interface with home automation system
- Centralised control (supervisor function)
- Time-delayed automatic closing possible
- Electronic locking of door possible



SAFGLASS POWER®







37

42

36 - 38

35

130

135

8 - 10 clamp

12 clamp

Fixing on the ceiling (without track pelmet)



The built-in control box (Ø 67 mm) must be accessible for any further setting operation. He has to be situated unless 1.6 m of the motor.







NANTION

READY-TO-INSTALL SET - 1 LEAF - THICKNESS 8 AND 10 MM FOR OPENING FROM 750 TO 900 MM Description Itom Nr

item Nr.	Description
GF1103	<u>Set includes:</u> - 1 stainless steel track 1.8 m long - 2 stainless steel rollers with nylon tread - 3 stainless steel track brackets for wall mounting - 2 stainless steel end stops - 1 stainless steel lower guide - Installation instructions and tools
	INSTALL SET - 1 LEAF - THICKNESS 8 AND 10 M ING FROM 910 TO 1000 MM
Item Nr.	Description


GF1104	Set includes: - 1 stainless steel track 2.1 m long - 2 stainless steel rollers with nylon tread - 4 stainless steel track brackets for wall mounting - 2 stainless steel end stops - 1 stainless steel lower guide - Installation instructions and tools

See accessories page 36

Also available for wood doors!

Roller

Μ



<u>MANTION</u>

TUB-DESIGN 80 W

- For wood doors up to 80 KG
- Doors thickness: from 20 to 42 mm
- Opening width: from 750 to 1000 mm •

.....

Complete ready-to-install sets •



See details of the standard EN 1527 page 4

Guide

80 KG

8 - 10 MM

STRAIGHT

STAINLESS STEEL (304L)

CAPACITY/DOOR


DOOR THICKNESS

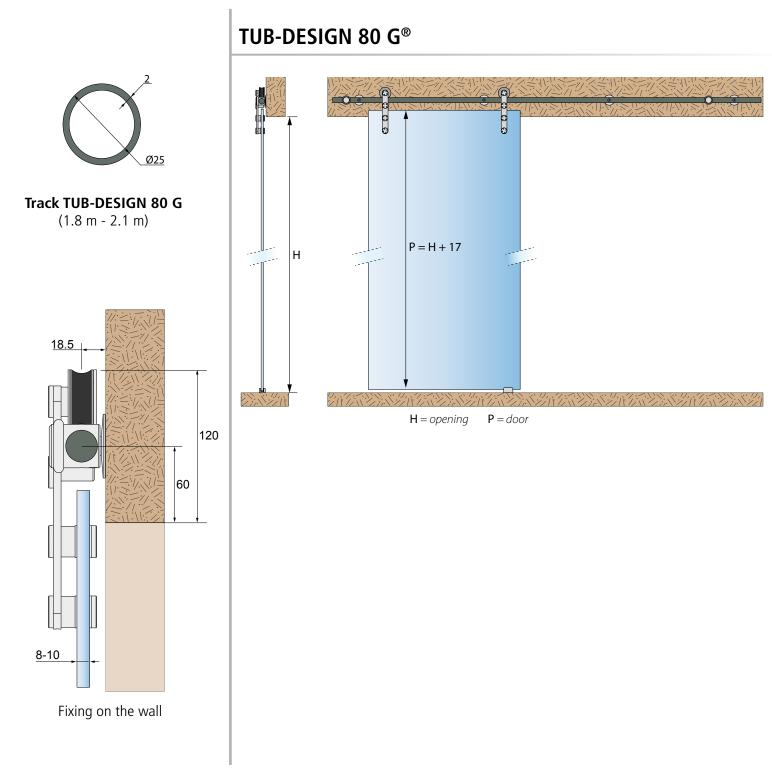


0 000 cy

Stainless steel sliding system on round track.

- Design system with apparent mecanism (drilled glass) •
- Suitable for glass doors up to 80 Kg and 8 or 10 mm thickness
- Ready-to-install sets:
 - track of 1.8 m: for oepning of 750 to 900 mm track of 2.1 m: for oepning of 910 to 1000 mm



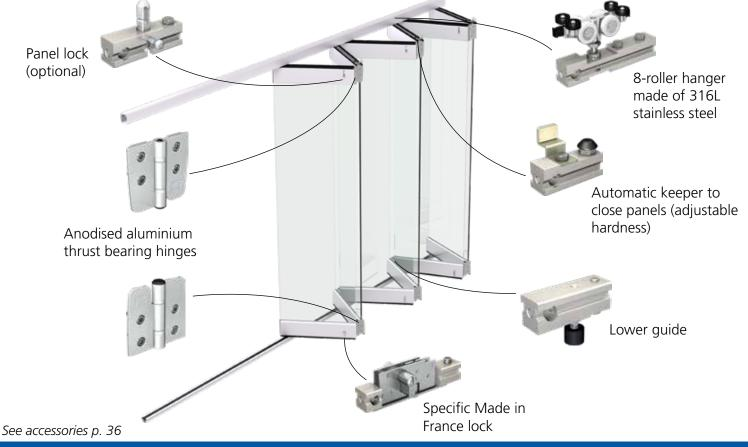






Folding system for glass partitions **OPENTEC F80**®

	OTOSTOR D FICTION
See details of the stan	
CAPACITY/PANEL	80 KG
DOOR THICKNESS	10 - 12 - 12.7 MM
MAX OPENING	9 x 3 M
DIMENSIONS	(6 + 6 PANELS)
TRACK	ALUMINIUM
MOVEMENT	FOLDING



SLIDSOFT[®]: online configurator !

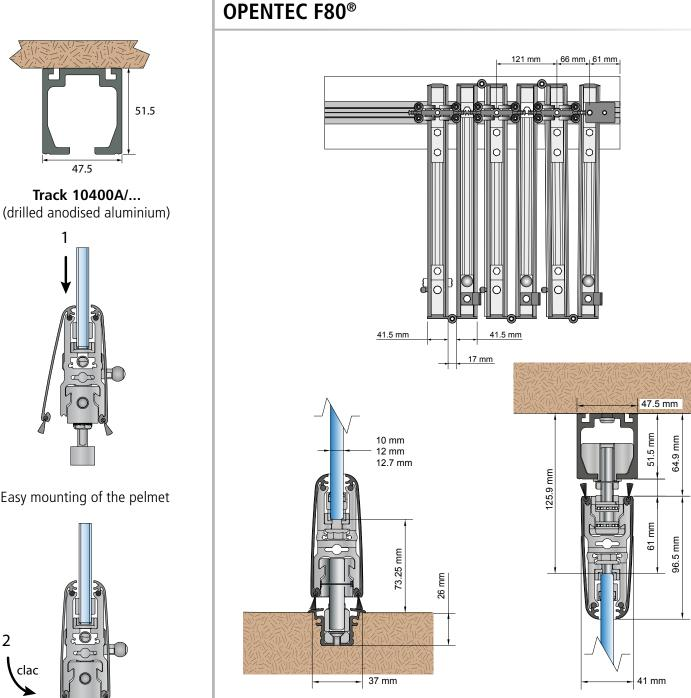


Folding system for glass partitions of 10, 12 or 12.7 mm thickness. To be used as a glazed interior partition: restaurants, hotels, shopping centres, airports, etc...

- Drilled hanging glass system that provides guaranteed stability. Reliable, secure, and easy-to-install system
- Trouble-free installation: convenient access to adjustment modules
- Designer finish pelmet installed when assembly is completed. The pelmet guarantees a perfect result and gives fitters greater flexibility when handling the panels
- Choice of structural materials: anodised aluminium and stainless steel

10 - 12 - 12.7 mm

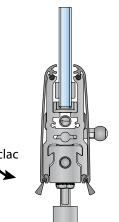




Bottom section

Upper section

Easy mounting of the pelmet









SLIDSOFT[®]: online configurator !



MANTION

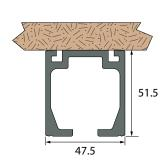


Folding system for wood-framed picture windows. For panels of 83 to 100 mm thinckness. For outside use: restaurants, bars, hotels, patios, villas, etc...

- Folding system for creating a tightly sealed wood-framed picture window
- Solution for the threshold: flush-mounted (PRM)
- Choice of structural materials: anodised aluminium and stainless steel
- 2 and 3-point locking system suitable for the product
- Standard plans for making tightly sealed leaves can be provided on request.
- Convenient to use: picture window slides easily.
- Thickness of Glass panels: 24 to 50 mm.



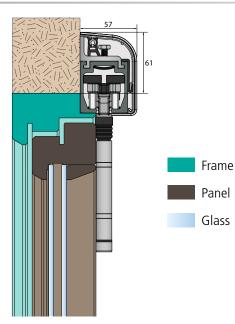
3 panels mini



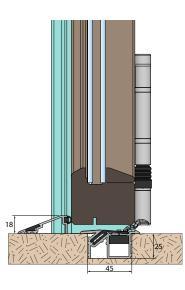
Track 10400A/... (drilled anodised aluminium)



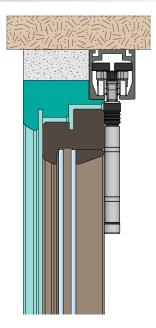
OPENTEC FWF100®



Wall mounting section



Flush-mounted threshold



Ceiling mounting section









Folding system for metal-framed picture windows (waterproof)

stails of the standard EN 1E

OPENTEC FMF[®]



See details of	the standard EN 1527 pag	25 000 cycles
CAPACITY/PANEL	100 KG	150 KG
DOOR THICKNESS	70 MM	50 to 100 MM
PROFILS	60 MM MIN	122 MM MIN
MAX OPENING DIMENSIONS	6 x 2.4 M (3+5 PANELS)	16.5 x 3.5 M (7+8 PANELS)
MOVEMENT	FOLDIN	IG





Hanger with 8 wheels Stainless Steel 316L





Bottom guide

Stainless Steel 316L

OPENTEC FMF100® **↑**

OPENTEC FMF150[®] ↓

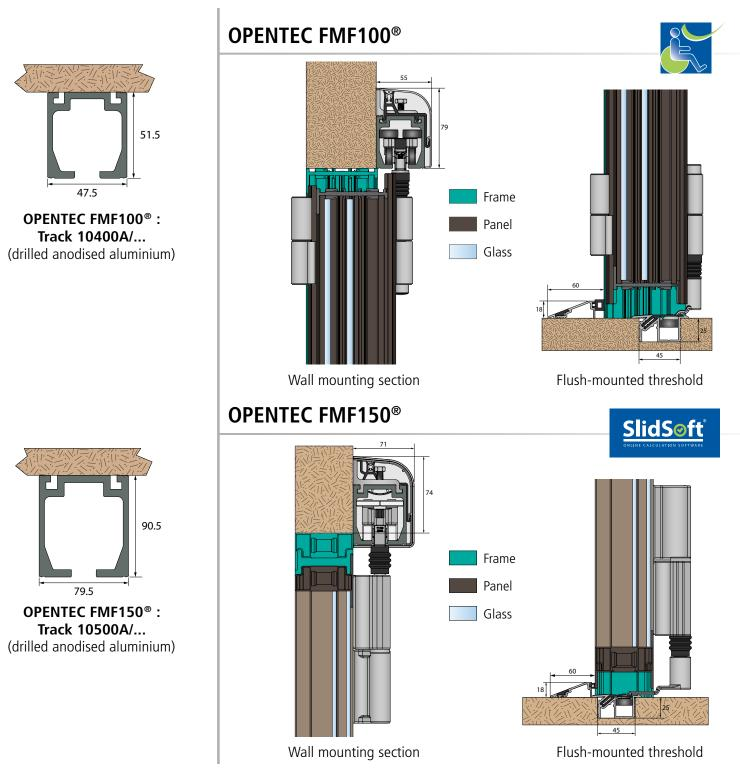


Folding system for metal-framed picture windows. For panels of 70 mm (OPENTEC FMF100) and 50 to 100 mm (OPENTEC FMF150) thinckness. For outside use: Restaurants, hotels, patios, bars, shopping centres, etc...

- Folding system for creating a tightly sealed metal-framed picture window
- Choice of structural materials: anodised aluminium and stainless steel
- Convenient to use: picture window slides easily
- OPENTEC FMF100: unique design to adapt to slim profiles for aesthetic and maximum visibility



3 panels mini



MANTION SLIDING SYSTEMS

ACCESSORIES



					DING SYSTEMS
HANDLES				1	.1
Item Nr.	Description	1			1
NEPTUNE-300	Pull handle in brushed stainless steel. Height: 300 mm, Ø 20 mm.				
NEPTUNE-505	Pull handle in brushed stainless steel. Height: 505 mm, Ø 20 mm.	6			-
VENUS-505	Pull handle in brushed stainless steel. Height: 516 mm, Ø 25 mm.	1	1		
VENUS-657	Pull handle in brushed stainless steel. Height: 665 mm, Ø 25 mm.	NEPTUNE	VENUS	MARS	MERCURE
VENUS-810	Pull handle in brushed stainless steel. Height: 817 mm, Ø 25 mm.				
MARS-325	Pull handle in brushed stainless steel. Height: 325 mm, Ø 25 mm.				(Dec
MARS-375	Pull handle in brushed stainless steel. Height: 375 mm, Ø 25 mm.				
MERCURE-330	Pull handle in brushed stainless steel and anodised aluminium finish for central part. Height: 330 mm, Ø 30 mm.				
MERCURE-370	Ditto height: 370 mm.	102099	102099-1	102099-2	102101
102099	Flush pull handle in Polycarbonate Ø 69.5 mm.				
102099-1	Flush pull handle in chromed metal Ø 65 mm.	~			
102099-2	Flush pull handle in chromed metal Ø 55 mm.				
102101	Knob handle in Polycarbonate Ø 37.				
102101-1	Knob handle in chromed metal Ø 30.	**	-		
102101-2	Knob handle in chromed metal 50 x 60 mm.	102101-1	102101-2		-
102101-3	Adhesive handle in Polycarbonate. 120 x 30 mm.			P.C.	
102101-4	Adhesive handle in Zamak, anodised effect. Height: 115 mm.			102101-3	102101-4
VARIOUS A	CCESSORIES				
1112/4	Lower guide in stainless steel.		No and		
1124	Adjustable lower guide made of transparent polycarbonate.		State-	F	
	Bottom right hand side brake end stop. Suitable for 8 - 10 et 12 mm			4	
GF6000	panel thickness.	GF6000	1124	1112/4	GB5351
GF6001	Ditto for left hand side.				
GB5351	Translucent adhesive seal for sticking on the edge of the glass panel. Length $= 3 \text{ m}$.				
66JN/250	Black adhesive seal for sticking on the edge of the glass panel.		10	a n	
	Length = 2.5 m. Hook lock in stainless steel for glass door of 8 - 10 mm thickness.			1	
102950	Supplied with European Cylinder and 3 keys.		5		8
102950G	Keeper for lock 102950. To be use with double glass door.	66JN/250			
102950GT	Hook lock in stainless steel. Supplied with European Cylinder ,3 keys and stainless strike. To be use with a wood frame.		102950	102950G	102950GT
OPENTEC F	WF100		102350	1023500	10235001
GHLK-01	Magnetic holder for folding doors. Allow you to hold the swing/pass door to the adjacent panel. Thickness = 30 mm.				
GHLK-02	Ditto with thickness = 60 mm.				1
1295/90	Handle for panels less than 90 mm thick.	0			
1295/100	Ditto for panels more than 90 mm thick.	\sim		•	-
GH10XL	Brush seal beneath panels. By the metre. Height $=$ 10 mm.	GHLK	1295/	GH10XL	GHT05
GHT05	Tubular seal for half-panels. $\emptyset = 5$ mm.			ffra ff	
GHEU30L	TPE seal for opening. By the metre.			All's A	
GH10430KL-01	Kit with two bolt-type stainless steel rods. For panels less than 3 m high.		Channel	4	•
GH10430KL-02	Ditto for panels more than 3 m high.				
1510CXA2	Stainless steel hinge, centred, screwed on edge. Pin \emptyset 10 mm.	GHEU30L	GH10430KL	1510CXA2 1510	DXA2 1510DPXA2
1510DXA2	Stainless steel hinge, offset, screwed on edge. Pin Ø 10 mm.				
1510DPXA2	Stainless steel hinge, offset, screwed on edge (with handle). Pin Ø 10 mm.				
OPENTEC F	MF150				
1514GJSOL	Weld-type adjustable split hinge, offset. Ø 14 mm. Opening on left-side.				1
1514GJSOR	Ditto for opening on right-side.				
1514SOR	Weld-type adjustable split hinge. Ø 14 mm.				
	WF100 & FMF150				
	Dust cap to snap-on the threshold. Length = 6 m .	1514GJSOL	1514GJSOR	1514SOR	GH10430DC
36					



Sliding systems, A specialization, a know-how...



www.mantion.com



MANTION[®]sliding systems

The French touch makes the difference.



With the **MANTION**[®] sliding systems,

your doors, gates and shutters slide to perfection

Calculation software

- Quick and easy choice of configuration type
- Calculates the dimensions of your shutters, doors and gates
- Complete list of required products
- Product details with visualization window
- Instructions and drawings available for download
- Allows you to enter your client code to obtain a price quotation
- Quotation is automatically transferred to the sales department should you decide to go ahead with the order

SLIDSOFT[®]: ONLINE CONFIGURATOR !

discover SLIDSOFT[®] on **WWW.MANTION.COM**



Your personalised sliding solution online and adapted to your needs!



QUOTATION NO. DS0 GLASS DOOR -	P130420160003 SAFGLASS	MANTION
Islabis 1		Valid estimate until : 1
For company: For the attention of : Address:		
Customer reference		
Customer R ·	Site REF : ·	Opening ·
Data entered		
Type of tastering Opening handles (F) (in) Opening water (C) (in) Number of identical sperings Door sering diseasance: (R) (in) Major of taster (R) (in) Type of door 3 Mainti Type Opening, direction Door tascia finan Tasck Ruscia finan	Wall mounting 2.3 m 3.5 m 1 1 m 47.7 kg 1 km 4 7.7 kg 1 km 4 Manual Opening on right skile Anotheid skininism	0 · 140 x 220
Results Door width L (n) Door height: P (n) Gase Hickness : Tack kength : Tack teacts length (n) Door feecia length (n) Bell length	1.36 m 2.17 m 8 mm 3.13 m 1.36 m 0 m	k Ula k Lin k Lin
file results abained	with the software. Accepting used an order	 Marrise: SAE is not required to accept an order tensor/or door toriganisation these results. Fax+201.01.01.02.09.76 - reserviced munice com

It is **easy** to determine the solution! Simply enter the dimensions of your opening and your options. You will also have access to the full details of the products and plans.











INDEX



66JN/250	Adhesive seal	36 - 40	GA4029	Clamp covering	8
1112/4	Handle	25 - 36	GA4030	Clamp covering	8
1124	Handle	7 - 36	GA4031	Clamp covering	8
10172	Cog belt	26	GA4032	Clamp covering	8
10206	Gear motor kit	26 - 27	GA4033	Clamp covering	8
11011	Pelmet	8 - 10 - 14	GA4034	Clamp covering	8
11013	Bracket	8 - 10 - 12 - 26	GA4035	Clamp covering	8
11013 D	Bracket	8 - 10	GA4120	Clamp covering	10 - 12
11031	Pelmet	12	GA4121	Clamp covering	10 - 12
11041	Pelmet	8 - 10 - 12 - 14	GA4123	Clamp covering	10 - 12
11043	Pelmet	26	GA4201	SAFGLASS gear	8
11044 D	Set of end caps	26	GA4202	SAFGLASS gear	8
11044 G	Set of end caps	26	GA4203	SAFGLASS gear	10
11045	Set of end caps	8 - 10 - 12 - 14	GA4204	SAFGLASS gear	12
11108	Track	8 - 9 - 10 - 11 - 14 - 15 - 26	GA4205	SAFGLASS gear	12
11145	Track	6 - 7	GA4208	SAFGLASS-POWER gear	26
11312	Track	12 - 13	GA4210	SAFGLASS-POWER gear	26
102099	Handle	36	GA4212	SAFGLASS-POWER gear	26
102099-1	Handle	36	GA4320	Clamp covering	8
102099-2	Handle	36	GA4321	Clamp covering	8
102101	Handle	36	GA4322	Clamp covering	8
102101-1	Handle	36	GA4323	Clamp covering	8
102101-2	Handle	36	GA4324	Clamp covering	8
102101-3	Handle	36	GA4325	Clamp covering	8
102101-4	Handle	36	GA4326	Clamp covering	8
102950	Hook lock	36	GA4327	Clamp covering	8
102950G	Strike	36	GA4328	Clamp covering	8
102950GT	Hook lock	36	GA4329	Clamp covering	8
1295/90	Handle	36	GA4330	Clamp covering	8
1295/100	Handle	36	GA4331	Clamp covering	8
1510CXA2	Hinge	36	GA4332	Clamp covering	8
1510DXA2	Hinge	36	GA4333	Clamp covering	8
1510DPXA2	Hinge	36	GA4334	Clamp covering	8
1514GJSOL	Hinge	36	GA4335	Clamp covering	8
1514GJSOR	Hinge	36	GA4420	Clamp covering	12
1514SOR	Hinge	36	GA4421	Clamp covering	12
3012CSC	Rack	24 - 25	GA4423	Clamp covering	12
C0001310	Radar	26	GA5001	Synchronization kit	22
C0004780	Radio-controlled switch	26	GA5011	Drive kit	26
C0012850	Power supply	26	GA5012	Drive kit	26
GA4020	Clamp covering	8	GA5013	Drive kit	26
GA4021	Clamp covering	8	GA5021	Drive kit	26
GA4022	Clamp covering	8	GA5022	Drive kit	26
GA4023	Clamp covering	8	GA5023	Drive kit	26
GA4024	Clamp covering	8	GA5031	SAFGLASS gear	14
GA4025	Clamp covering	8	GA5042	SAFGLASS gear	14
GA4026	Clamp covering	8	GA5043	SAFGLASS gear	14
GA4027	Clamp covering	8	GA5052	SAFGLASS gear	14
GA4028	Clamp covering	8	GA5053	SAFGLASS gear	14

MANTION SLIDING SYSTEMS

INDEX



GA5063	SAFGLASS gear	14	GE5001	MAGLASS gear	6
GB0100	INTEC set	16	GE5002	MAGLASS gear	6
GB0101	INTEC set	16	GE5003	MAGLASS gear	6
GB0102	INTEC set	16	GE5004	MAGLASS gear	6
GB0103	INTEC set	16	GF1102	TUB-DESIGN G set	28
GB0110	INTEC set	16	GF6000	End stop	28 - 36
GB0111	INTEC set	16	GF6001	End stop	28 - 36
GB0112	INTEC set	16	GH10430DC	Dust cap	36
GB0113	INTEC set	16	GH10430KL-01	Handle	36
GB0114	INTEC set	16	GH10430KL-02	Handle	36
GB0115	INTEC set	16	GH10XL	Seal	36
GB0116	INTEC set	16	GHEU30L	Seal	36
GB0117	INTEC set	16	GHLK-01	Magnetic holder	36
GB0118	INTEC set	16	GHLK-02	Magnetic holder	36
GB0119	INTEC set	16	GHT05	Seal	36
GB0119 GB0120	INTEC set	16	MARS-325	Handle	36
GB0200	INTEC set	18	MARS-375	Handle	36
GB0200	INTEC set	18	MERCURE-330	Handle	36
GB0202	INTEC set	18	MERCURE-370	Handle	36
GB0202	INTEC set	18	NEPTUNE-300	Handle	36
GB0203	INTEC set	18	NEPTUNE-505	Handle	36
GB0210	INTEC set	18	SAF-INSIDECO70	SAFGLASS-INSIDE set	22
GB0211	INTEC set	18	SAF-INSIDECO80	SAFGLASS-INSIDE set	22
GB0212 GB0213	INTEC set	18	SAF-INSIDECO90	SAFGLASS-INSIDE set	22
GB0213	INTEC set	18	SAF-INSIDECO100	SAFGLASS-INSIDE set	22
GB0215	INTEC set	18	SAF-INSIDECO140	SAFGLASS-INSIDE set	22
GB0216	INTEC set	18	SAF-INSIDECO160	SAFGLASS-INSIDE set	22
GB0217	INTEC set	18	SAF-INSIDECO180	SAFGLASS-INSIDE set	22
GB0218	INTEC set	18	SAF-INSIDECO200	SAFGLASS-INSIDE set	22
GB0219	INTEC set	18	SAF-INSIDECO469F	SAFGLASS-INSIDE set	22
GB0220	INTEC set	18	SAF-INSIDECO789F	SAFGLASS-INSIDE set	22
GB3000	Set of end caps	20	SAF-INSIDEC0829F	SAFGLASS-INSIDE set	22
GB3300	Set of end caps	20	SAF-INSIDECO9109F	SAFGLASS-INSIDE set	22
GB5000	INTEC gear	20	SC-70GA8	SOFTCLOSE-GLASS set	24
GB5001	INTEC gear	20	SC-70GA10	SOFTCLOSE-GLASS set	24
GB5002	INTEC gear	20	SC-80GA8	SOFTCLOSE-GLASS set	24
GB5002 GB5003	INTEC gear	20	SC-80GA10	SOFTCLOSE-GLASS set	24
GB5004	INTEC gear	20	SC-90GA8	SOFTCLOSE-GLASS set	24
GB5015	Drilling jig	20	SC-90GA10	SOFTCLOSE-GLASS set	24
GB5350	Seal	20	SC-100GA8	SOFTCLOSE-GLASS set	24
GB5351	Adhesive seal	20 - 36	SC-100GA10	SOFTCLOSE-GLASS set	24
GB5355	End caps	20 20	SC-145GA8	SOFTCLOSE-GLASS set	24
GB6000	Pelmet	20	SC-TL	Timer	24
GB6010	Track	20	SC-TR	Timer	24
GB6310	Profile	20	VENUS-505	Handle	36
GB6320	Profile	20	VENUS-657	Handle	36
GB6330	U-profile	20	VENUS-810	Handle	36
GB6331	U-profile	20	VEN05-010	nunuic	
GE4201	MAGLASS gear	6			



INTERNATIONAL REFERENCES





Sri Sharavi Beach Villas & Spa - SRI LANKA



City Walk - DUBAI



Pullman Hotel in Vung Tau - VIETNAM



JAKARTA



The Adress Boulevard - DUBAI



HAMAD school - BAHRAIN



Overhead handling system

MANTION ALSO OFFERS

Our range for INTERIOR DOORS

Sliding systems for:

- FOLDING doors •
- **PARTITION** doors
- **SLIDING** doors

Our range for SHUTTERS

Systems and motorizations for:

- **SLIDING** shutters
- **FOLDING** shutters •
- **SWINGING** shutters

Systems and motorizations for:

CANTELIVER gates •

Our range for GATES

- **BOTTOM SLIDING** gates •
- gates mounted on **PIVOTS** •

Our range for SPORTUB®

Sliding systems for:

- STRAIGHT SLIDING doors up to 2000 Kg •
- LATERAL DISPLACEMENT doors
- FOLDING doors with equal panels •
- FOLDING doors with half panels
- **UP AND OVER** doors

Our range for HERCULE®

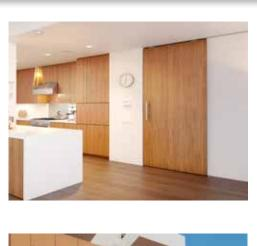
Sliding systems for:

- STRAIGHT SLIDING doors up to 3000 Kg •
- LATERAL DISPLACEMENT doors •
- FOLDING doors with equal panels
- FOLDING doors with half panels •















313A







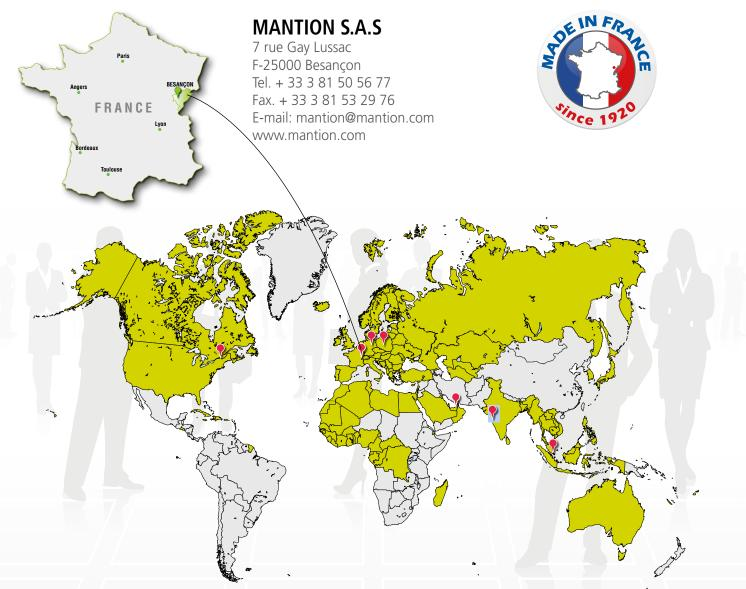




⊕⊖ 911A

Ô





GERMANY / AUSTRIA MANTION BAUBESCHLÄGE GMBH

Dieselstraße 18 D-42579 HEILIGENHAUS Tel. + 49 2056 58 26 90 Fax. + 49 2056 58 26 99 E-mail: info@mantion.de www.mantion.de

EAST EUROPE MANTION POLSKA

ul Boruty 2a PL-03 769 WARSZAWA Tel. + 48 22 818 77 22 Fax. + 48 22 818 99 78 E-mail: biuro@valcomp.com.pl www.valcomp.com.pl

MIDDLE EAST DUBAI BRANCH OFFICE

Jafza South, unit no. S101 23 O 032, Jebel Ali Free Zone, Dubai, UAE Tel. + 971 56 174 58 44 E-mail: export@mantion.com www.mantion.com

INDIA MUMBAI BRANCH OFFICE

G-19, Ground floor, T.V. Estate, 248/A, S.K. Ahire Marg. Worli, Mumbai. 400030. India. Mobile. + 91 9819 30 38 78 E-mail: a.gala@mantion.com www.mantion.com

SOUTH-EAST ASIA MANTION SOUTH EAST ASIA

Pte. Ltd. of 4 Battery Road, #25-01 Bank of China Building, Singapore 049908 Mobile. + 65 9147 8440 E-mail: export@mantion.com www.mantion.com

NORTH AMERICA MANTION NA

6-360 boul. Séminaire N Saint Jean sur Richelieu Tel. + 1 (450) 529 1315 E-mail: contact@mantion-na.com www.mantion.ca